

PRODUCT DATASHEETDULUX T/E PLUS 26 W/840

OSRAM DULUX T/E PLUS | CFLni, 3 tubes, with 4-pin base for ECG operation



AREAS OF APPLICATION

- Offices, public buildings
- Shops
- Supermarkets and department stores
- Hotels, restaurants
- Industrial lighting

PRODUCT BENEFITS

- Extremly economical
- Good quality of light
- Excellent luminous flux
- Long service life
- Improved maintenance
- OSRAM System+ Guarantee in combination with OSRAM QUICKTRONIC ECG

PRODUCT FEATURES

- Average life: 20,000 h (with QUICKTRONIC)
- Color rendering index R_a : ≥ 80
- Dimmable (3...100 %)
- Short and compact pin-base lamp with triple-turn tubes
- Single-ended four-pin plug-in GX24q base with shortened base casing



TECHNICAL DATA

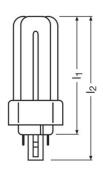
Electrical data

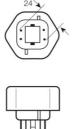
Nominal voltage	105 V				
Rated lamp efficacy (HF data 25 °C)	Under clarification by authority and standardization body				
Rated wattage	27.10 W				
Nominal wattage	26.00 W				

Photometrical data

Nominal luminous flux	1750 lm					
Luminous flux at 25 °C	1800 lm					
Rated luminous flux	1750 lm					
Rated color temperature	4000 K					
Color rendering index Ra	≥80					
Rated LLMF at 2,000 h 0.90						
Rated LLMF at 4,000 h 0.84						
Rated LLMF at 6,000 h	0.83					
Rated LLMF at 8,000 h	0.81					
Rated LLMF at 12,000 h	0.79					
Rated LLMF at 16,000 h	0.78					
Rated LLMF at 20,000 h	0.77					
Light color (designation)	LUMILUX Cool White					
Color temperature	4000 K					
Luminous flux	1750 lm					
Color rendering index Ra	≥80					

Dimensions & weight





Diameter	12.0 mm				
Overall length	131.5 mm				
Length	132.0 mm				

Length acc. to IEC standard	130 mm
Length with base excl. base pins/connection	116.00 mm
Outer bulb	T12X3
Maximum diameter	12.0 mm

Lifespan

Nominal lamp life time	20000 h
Rated lamp life time	20000 h
Service life	13000 h ¹⁾
Rated lamp survival factor at 2,000 h	0.99
Rated lamp survival factor at 4,000 h	0.99
Rated lamp survival factor at 6,000 h	0.99
Rated lamp survival factor at 8,000 h	0.99
Rated lamp survival factor at 12,000 h	0.95
Rated lamp survival factor at 16,000 h	0.81
Rated lamp survival factor at 20,000 h	0.50
Operation mode LLMF/LSF	HF
Lifespan	20000 h ¹⁾

¹⁾ With preheat ECG

Additional product data

Base (standard designation)	GX24q-3			
Mercury content	2.0 mg			
Product remark	For ECG operation only			

Capabilities

Dimmable	Yes
----------	-----

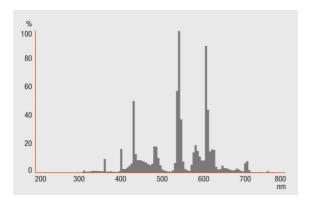
Certificates & standards

Energy consumption	30 kWh/1000h				
Energy efficiency class	G				

Country-specific categorizations

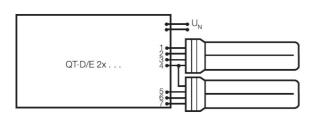
ILCOS	FSMH-26/840-/P/-GX24q-3

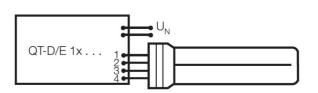
Light Distribution



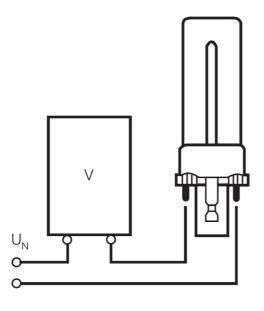
Spectral power distribution

Wiring Diagram





Wiring diagram Wiring diagram



Wiring diagram

EQUIPMENT / ACCESSORIES

- Suitable for operation on electronic control gear

- SAFETY ADVICE

In case of lamp breakage: www.ledvance.com/brokenlamp

LOGISTICAL DATA

Product code	Packaging unit (Pieces/Unit)	Dimensions (length x width x height)	Gross weight	Volume
4050300342283	Folding carton box 1	144 mm x 46 mm x 49 mm	74.00 g	0.32 dm ³
4050300342290	Shipping carton box 10	260 mm x 159 mm x 116 mm	853.00 g	4.80 dm³

The mentioned product code describes the smallest quantity unit which can be ordered. One shipping unit can contain one or more single products. When placing an order, for the quantity please enter single or multiples of a shipping unit.

DISCLAIMER

Subject to change without notice. Errors and omission excepted. Always make sure to use the most recent release.

DULUX T/E PLUS 26 W/840 PRODUCT DATASHEET

OSRAM DULUX T/E PLUS | CFLni, 3 tubes, with 4-pin base for ECG operation

Product name	Product name ECG	EAN	Nominal current	Nominal wattage + Power loss	Luminous flux at 25 °C	Number of lighting outlets	EEI – Energy Label
DULUX T/E PLUS 26 W/840	QT-ECO 1x26/220-240 S	4008321065971	0.18 A	23.50 W	1600 lm	1	A2 BAT
	QTi DALI-T/E 1x18-57 DIM	4008321060808	0.13 A	29.00 W	1800 lm	1	
	QTi DALI-T/E 2x18-42 DIM	4008321060822	0.25 A	56.00 W	1800 lm	2	
	QTi-T/E 1x18-57 DIM	4008321060860	0.13 A	29.00 W	1800 lm	1	
	QTi-T/E 2x18-42 DIM	4008321060846	0.25 A	56.00 W	1800 lm	2	
	QT-M 2x26-42/220-240 S	4008321110022	0.23 A	54.00 W	1800 lm	2	
	QTP-M 1x26-42	4008321329134	0.12 A	27.00 W	1750 lm	1	
	QTP-M 2x26-32	4008321329158	0.24 A	53.00 W	1750 lm	2	·
	QTP-T/E 1x26-42, (2x26)	4008321537089	0.13 A	28.00 W	1750 lm	1	
	QTP-T/E (1x26-42), 2x26	4008321537089	0.24 A	54.00 W	1750 lm	2	